FARMER MAC

Accelerating Rural Opportunities

South Dakota Experienced Ag Bankers School

State of the Agriculture and General Economy in 2025

June 25, 2025

Legal Disclaimer

This presentation has been prepared by the Federal Agricultural Mortgage Corporation ("Farmer Mac") as of the date of this presentation only and is solely furnished for historical and general informational purposes only. For the purposes of this notice, the presentation shall mean and include any slides that precede or follow this notice, the oral presentation of the slides by Farmer Mac or any person on behalf of Farmer Mac, any audio-visual materials, any question-and-answer session that follows or precedes the oral presentation, hard copies of this document and any materials distributed at, or in connection with this presentation (collectively, the "Presentation"). Farmer Mac's business, financial condition, results of operations, and prospects may have changed since the date of this Presentation. Please refer to Farmer Mac's most recent SEC filings for more information. The Presentation does not constitute or form part of, and should not be construed as, an offer to sell or issue, or the solicitation of an offer to purchase, subscribe to or acquire, any securities of Farmer Mac. No part of this Presentation, nor the fact of its distribution, should form the basis of, or be relied on in connection with, any contract or commitment or investment decision whatsoever. Neither this Presentation nor any copy of it may be transmitted in the United States, or distributed, directly or indirectly, in the United States. Any failure to comply with this restriction may constitute a violation of United States securities laws.

This Presentation contains certain confidential information regarding Farmer Mac. Your acceptance of this Presentation constitutes your agreement to keep confidential all the information contained in the Presentation, as well as any information derived by you from the information contained in this Presentation (collectively, "Confidential Information") and not disclose any such Confidential information to any other person. Farmer Mac does not make any representation or warranty, express or implied, as to the accuracy or completeness of the information contained in this Presentation. Certain information contained in this Presentation has been obtained from sources outside of Farmer Mac. While such information is believed to be reliable for purposes used herein, no representations are made as to the accuracy or completeness thereof and Farmer Mac does not take any responsibility for, and has not independently verified, any such information. Certain information contained in the Presentation discusses general market activity, industry or sector trends, or other broad-based economic, or market conditions and should not be construed as research. Opinions expressed reflect the current opinions of Farmer Mac as of the date of the Presentation only and are based on Farmer Mac's opinions of the current market environment, which is subject to change.

This Presentation may include forward-looking statements that reflect management's expectations, as of the date of the Presentation, for Farmer Mac's future financial results, business prospects, and business developments, which necessarily involve a number of assumptions and estimates and the evaluation of risks and uncertainties. Please refer to Farmer Mac's most recent SEC filings, which discuss important factors that could cause actual results to differ materially from these expectations. Farmer Mac undertakes no obligation to update the forward-looking statements contained in this Presentation.

Views Expressed Disclaimer

The information, statements of fact, views, opinions, conclusions and recommendations expressed or implied in this presentation by employees of Farmer Mac are those of the employees and do not necessarily reflect the view of Farmer Mac or any of its directors or officers. Reference to any specific information, data, policy, product or entity does constitute support, validation, endorsement or a recommendation of Farmer Mac. Farmer Mac does not endorse or approve, and assumes no responsibility for, the content, accuracy or completeness of the information presented.

JACKSON TAKACH

Vice President – Strategy & Research Chief Economist

FARMER MAC

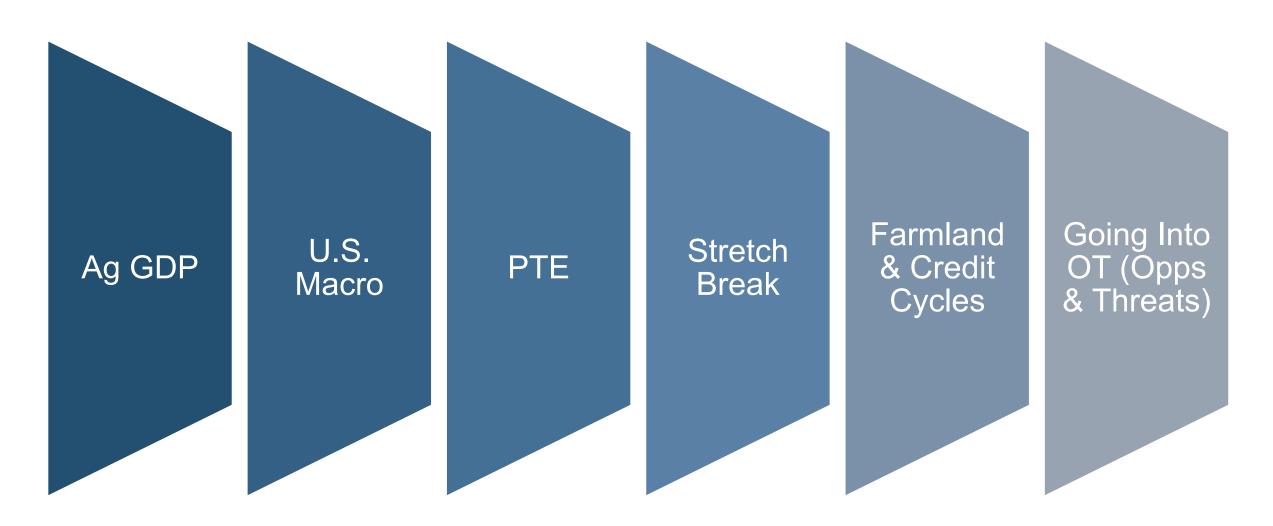


State of the Agriculture and General Economy in 2025:

How I Learned to Stop Worrying and Love Being an Economist

Heightened Market Uncertainty and the Impacts on Food and Ag

ORDER OF OPERATIONS



FARM INCOME CYCLE UPSWING EXPECTED IN 2025



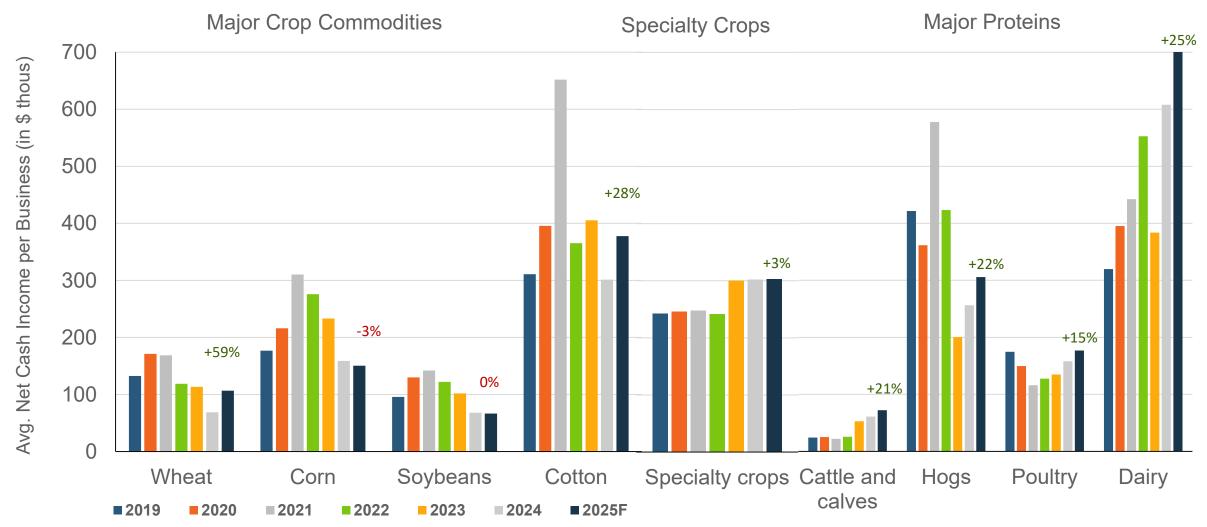


U.S. farm business average net cash farm income by resource region, 2024F-25F Fruitful Rim Change 2024F-25F 10% Northern Northern Crescent Great Plains 11% 11% Heartland Basin and Range 20% Prairie Gateway 28% Southern Seaboard 16% Fruitful Rin Mississippi 10% Portal Fruitful Rim 8% Average change for all farm businesses = 11 percent Note: F = forecast. The partial budget forecast model is based on the Agricultural Resource

Management Survey using parameters from the sector forecasts. The model is static and does not account for changes in crop rotation, weather, and other location-based production impacts that occurred after the base year. Alaska and Hawaii are not included in the survey data. Source: USDA, Economic Research Service, Farm Income and Wealth Statistics, February 6, 2025.

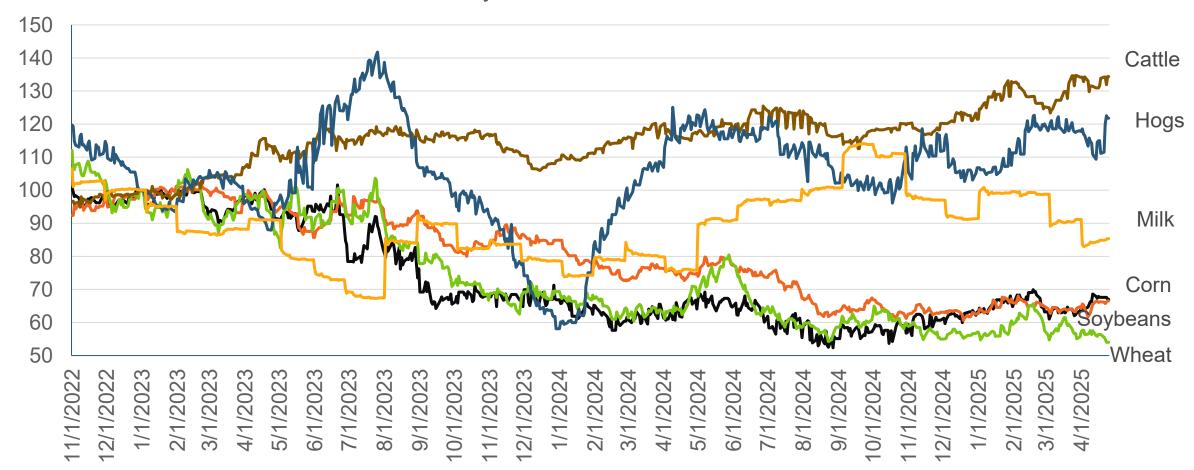
Source: USDA ERS Farm Income and Wealth Statistics, February 2025 Release

AG ECONOMY DUALITY DIFFERENT SECTORS, DIFFERENT EXPERIENCES

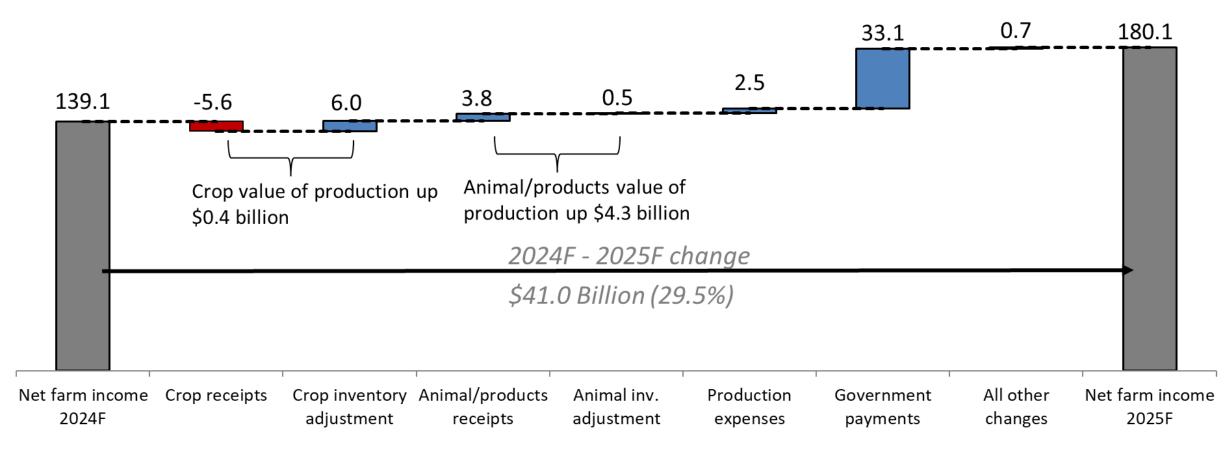


COMMODITY PRICES DIVERGE CROPS SETTLING AT 2016/17 LEVELS

Commodity Prices Relative to 12/31/2022

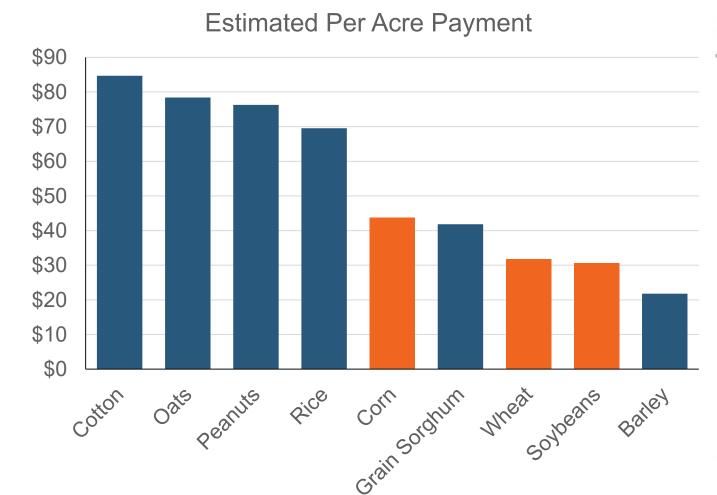


FARM INCOME BOOSTER GOVERNMENT PAYMENTS THE DRIVER

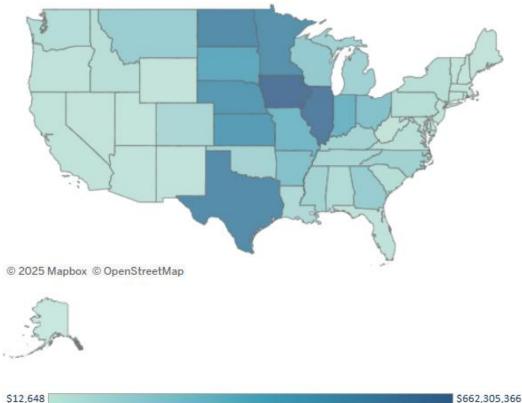


F= forecast. Source: USDA, Economic Research Service, Farm Income and Wealth Statistics. Data as February 6, 2025.

FARM SUPPORT 2024 SPENDING BILL BRINGS SOME HELP

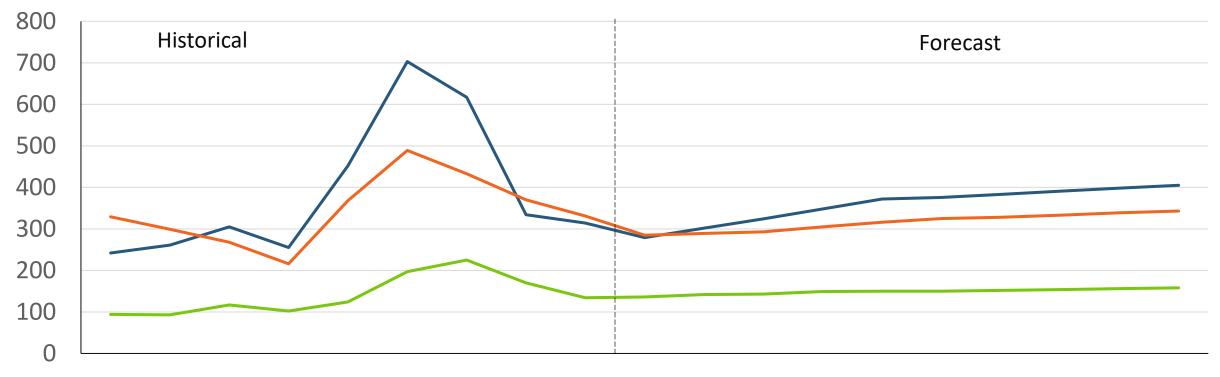


APPLICATIONS APPROVED & PAYMENTS DISBURSED BY STATE



USDA LONG-RUN FORECAST DIPS IN 2025/26, BOUNCE BACK IN 2027

USDA Long-Run Forecast for 2025



2016 2017 2018 2019 2020 2021 2022 2023 2024 2025 2026 2027 2028 2029 2030 2031 2032 2033 2034

—Corn Return Per Acre

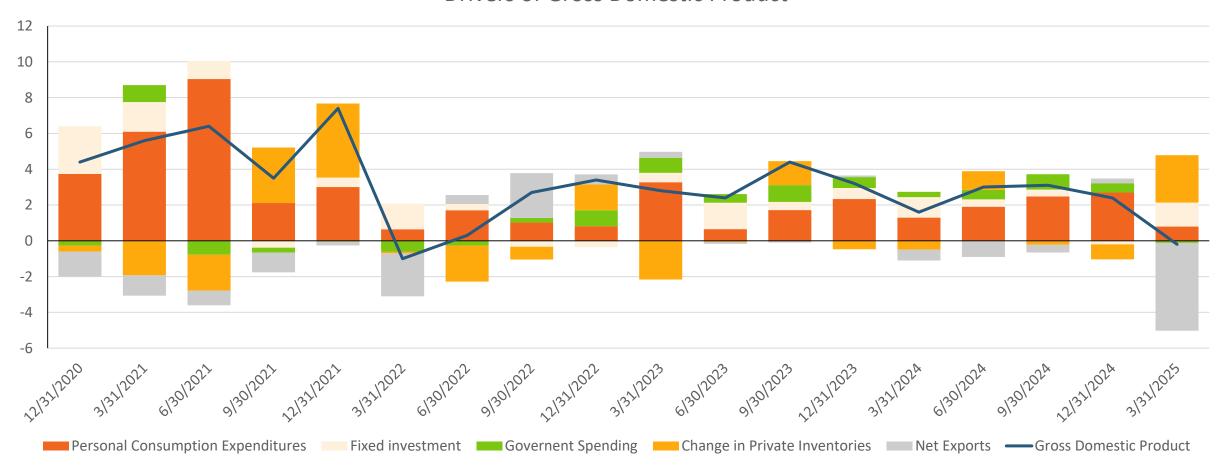
—Soybean Return Per Acre —Wheat Return Per Acre

U.S. MACROECONOMIC INDICATORS HEALTH CHECK

What to expect when you expect the unexpected...

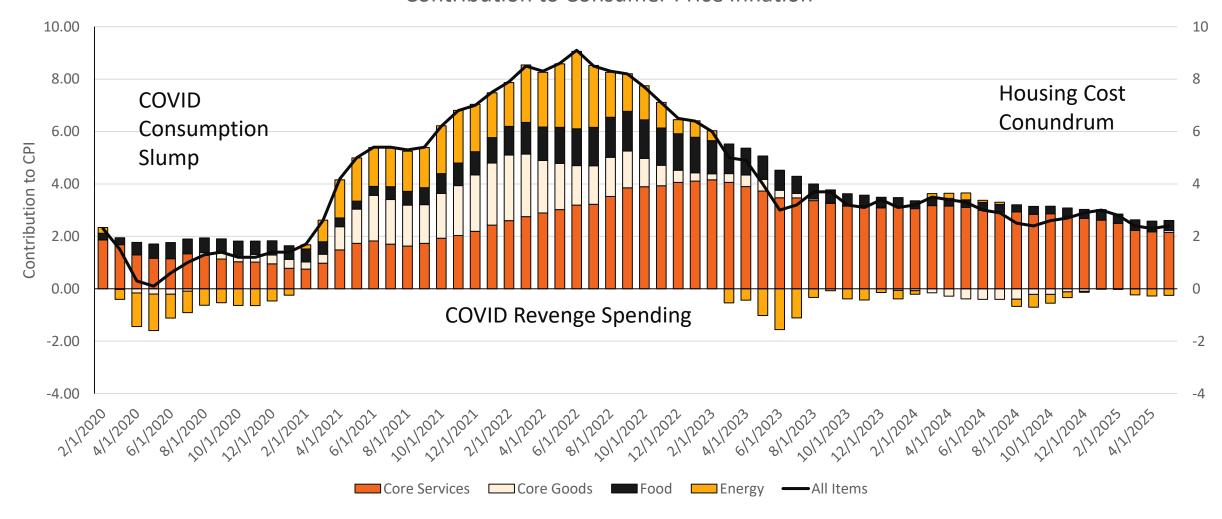
US GDP CONSUMER IS STILL KING OF THE ROAD

Drivers of Gross Domestic Product

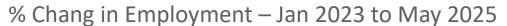


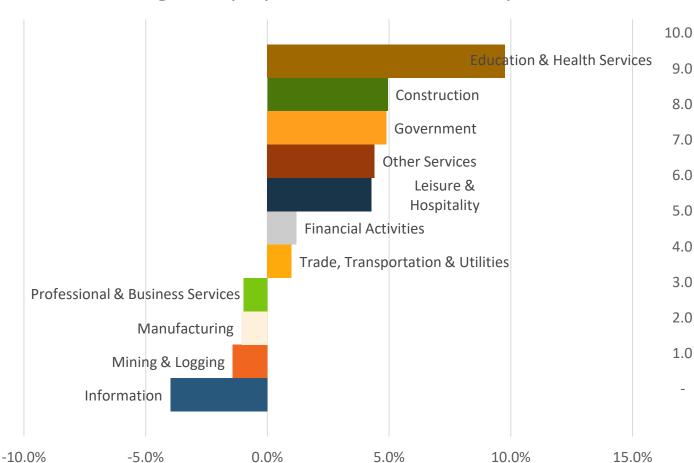
INFLATION NATION GONE BUT NOT FORGOTTEN

Contribution to Consumer Price Inflation

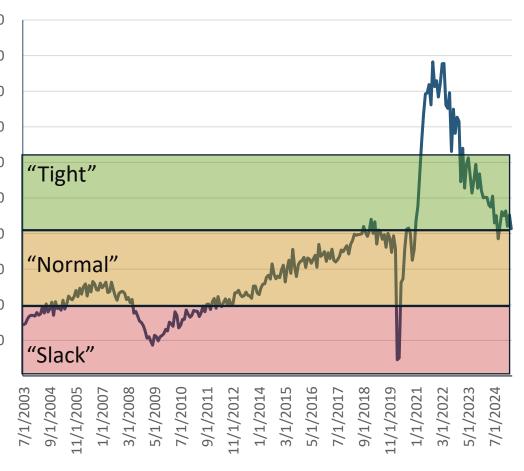


JOBS JOBS RESILIENT LABOR MARKET LABORS ON



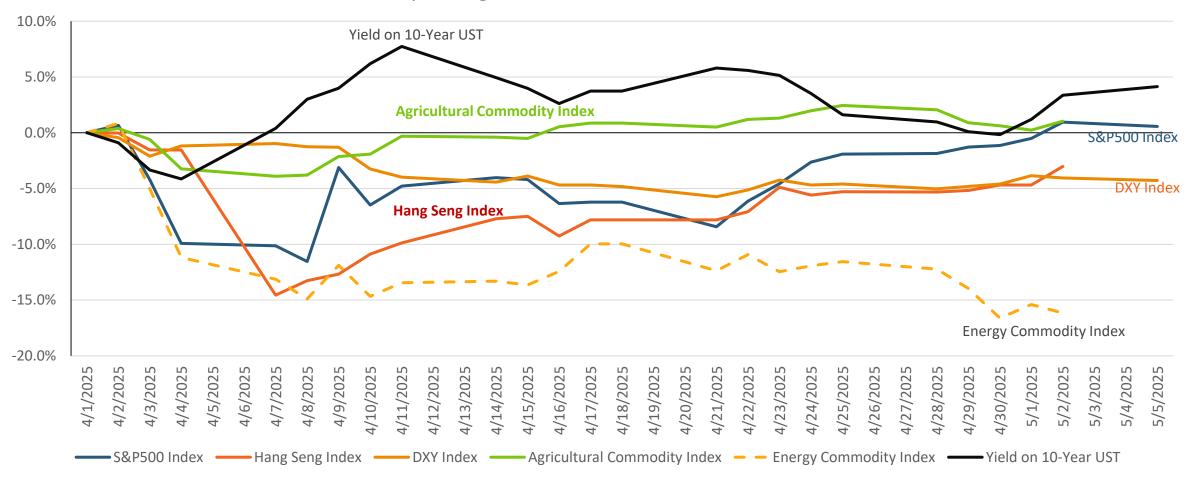


Job Openings per Job Layoff



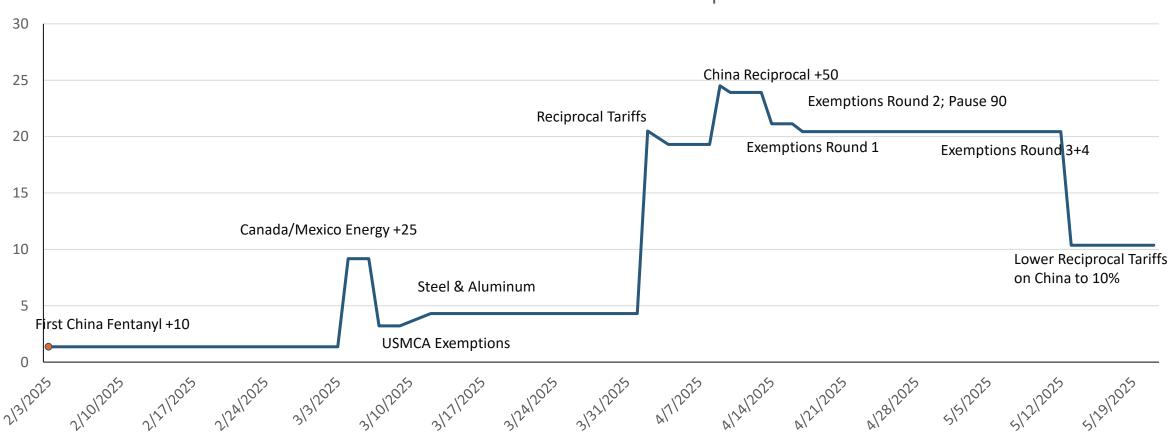
MARKET VOLATILITY APRIL'S WILD RIDE

Daily Change in Market Index from 4/1/2025



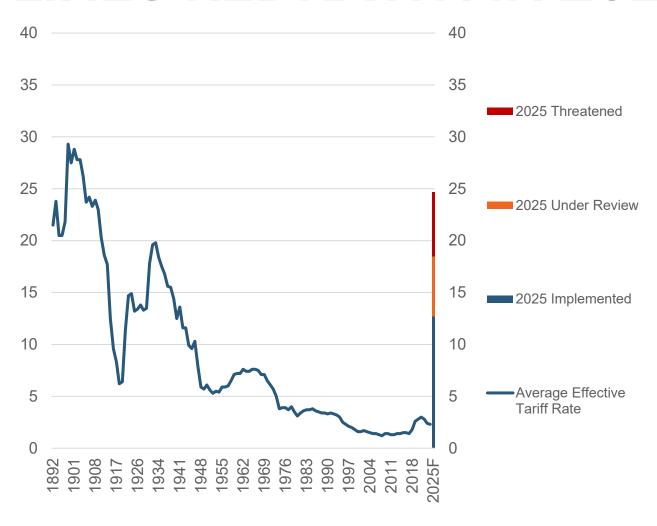
GLOBAL TRADE REDRAWN A TIMELINE OF LIBERATION DAY

Effective U.S. Tariff Rate on Imports

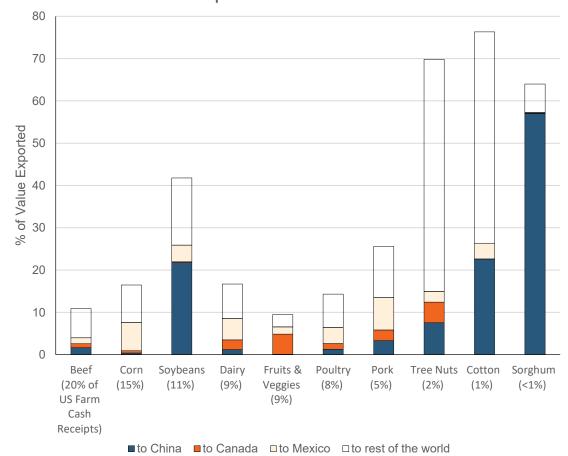


Source: Bloomberg

GLOBAL FOOD & AG TRADE LINES REDRAWN IN 2025

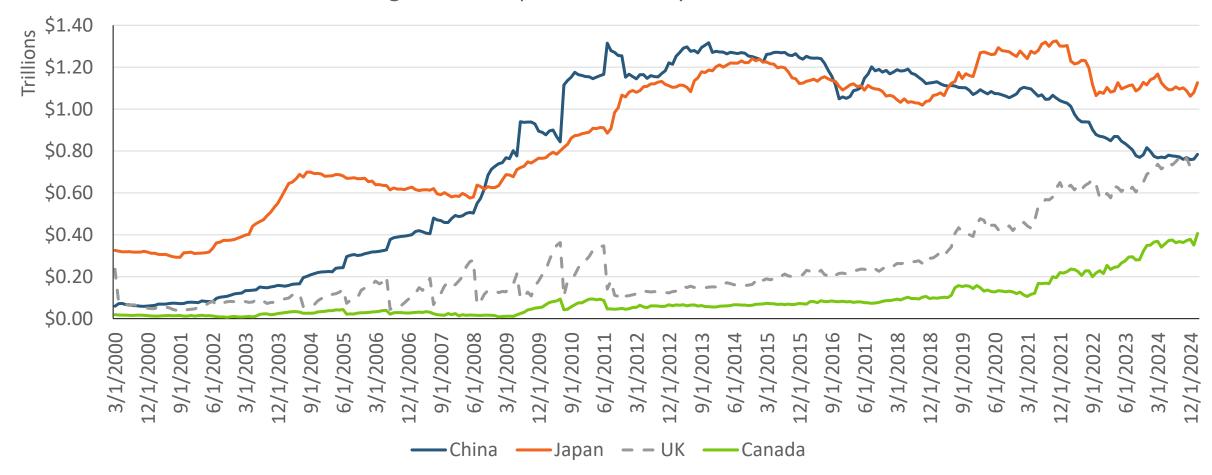


Top U.S. Agricultural Production by Share Exported and Market

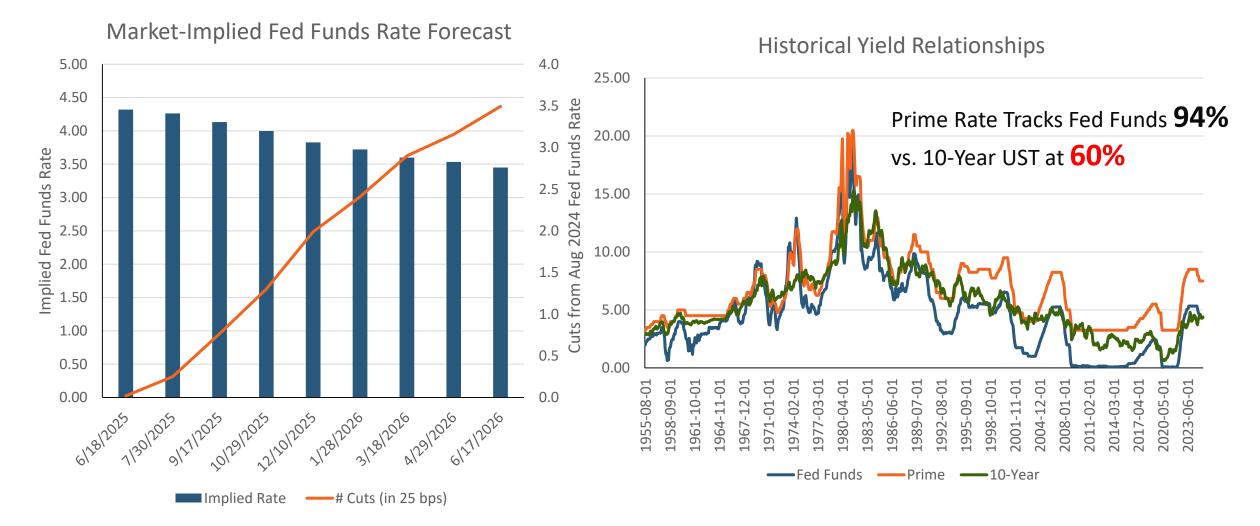


US TREASURY HOLDINGS AVENUE TO INFLICT ECONOMIC STRESS

Foreign Ownership of US Treasury Debt Instruments



RATES MARKETS EXPECTING FEWER CUTS

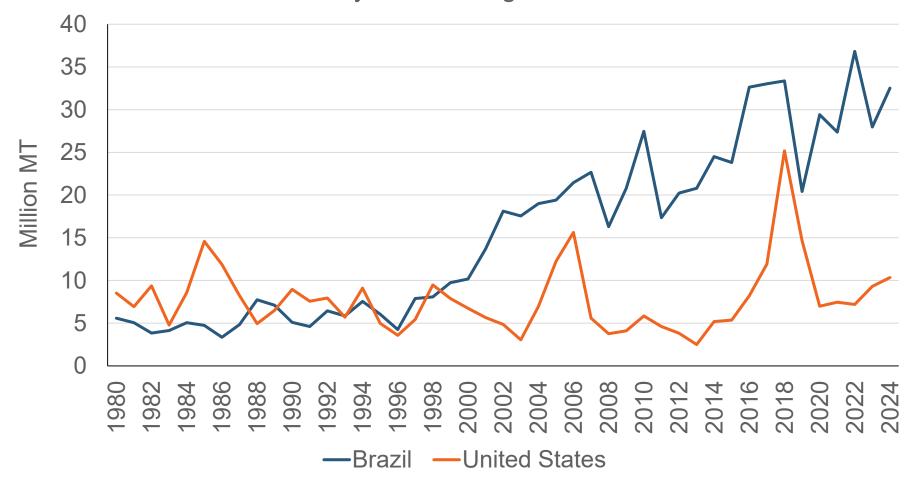


PARDON THE ECONOMICS

Ag Business Sector Rundow



Soybean Ending Stocks



PTE

RUNDOWN

Soy-h Boy

Brazil Corn-ucopia

Cattle Crazy

Dairy Product Swoon

New "Al" in Dairy

Playing Chicken

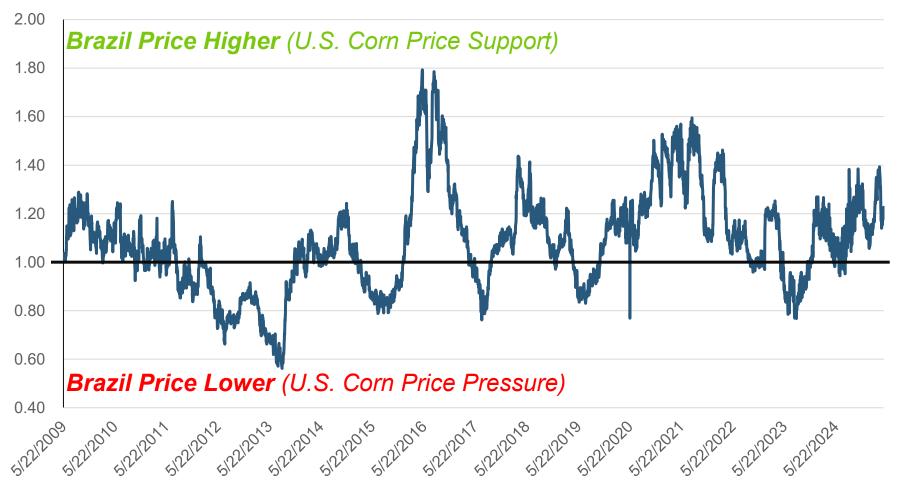
Biofuel Buildout

Wood Chipper

Freezing in Here

Just Fine Wine

US-Brazil Corn Price Ratio



PTE

RUNDOWN

Soy-h Boy

Brazil Corn-ucopia

Cattle Crazy

Dairy Product Swoon

New "Al" in Dairy

Playing Chicken

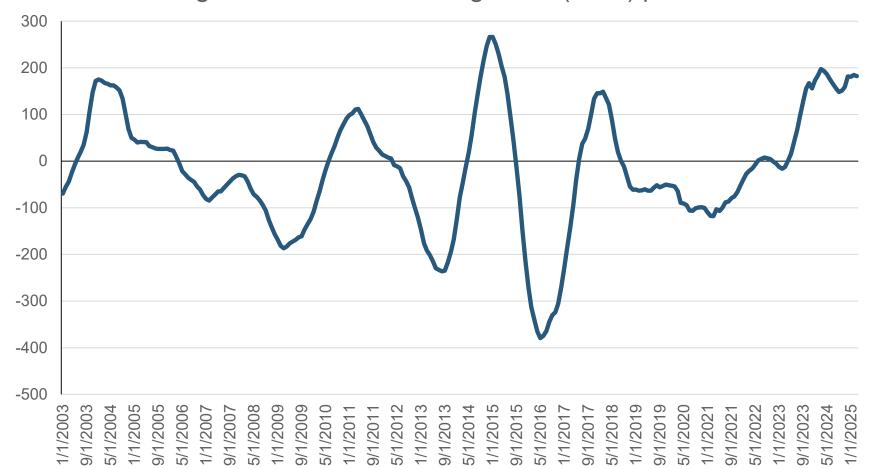
Biofuel Buildout

Wood Chipper

Freezing in Here

Just Fine Wine

Trailing 12-mo Cattle Finishing Profit (Loss) per Head



PTE

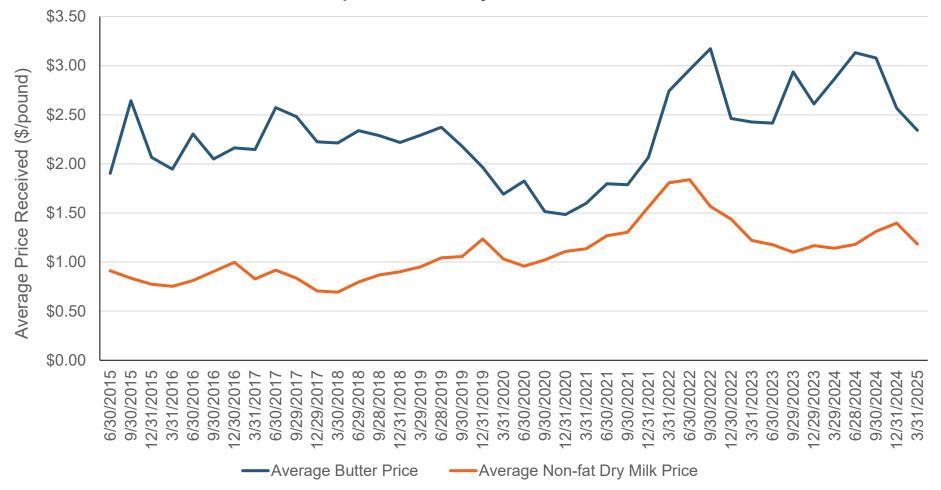
RUNDOWN

Soy-h Boy Brazil Corn-ucopia

Cattle Crazy

Dairy Product Swoon
New "AI" in Dairy
Playing Chicken
Biofuel Buildout
Wood Chipper
Freezing in Here
Just Fine Wine





PTE

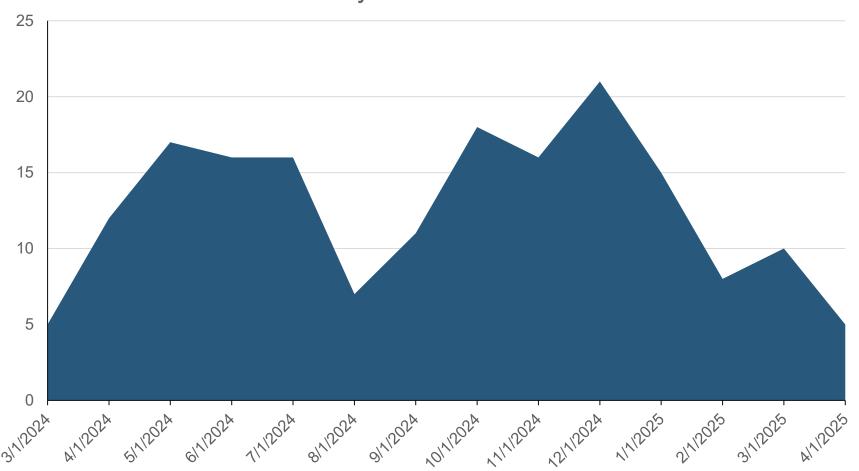
RUNDOWN

Soy-h Boy Brazil Corn-ucopia Cattle Crazy

Dairy Product Swoon

New "AI" in Dairy
Playing Chicken
Biofuel Buildout
Wood Chipper
Freezing in Here
Just Fine Wine

Number of Dairy Herds with HPAI Detected



PTE

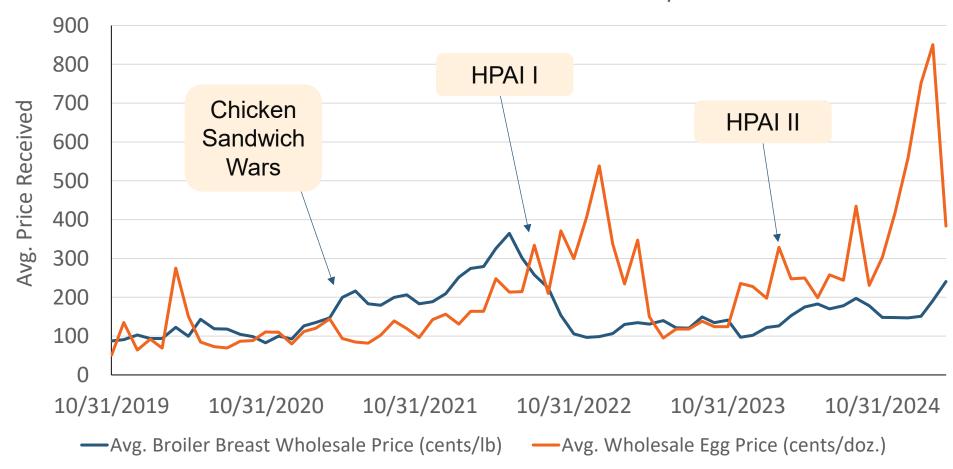
RUNDOWN

Soy-h Boy
Brazil Corn-ucopia
Cattle Crazy
Dairy Product Swoon

New "Al" in Dairy

Playing Chicken
Biofuel Buildout
Wood Chipper
Freezing in Here
Just Fine Wine

Elevated Prices Reflect Recent Disease Disruptions to Flock



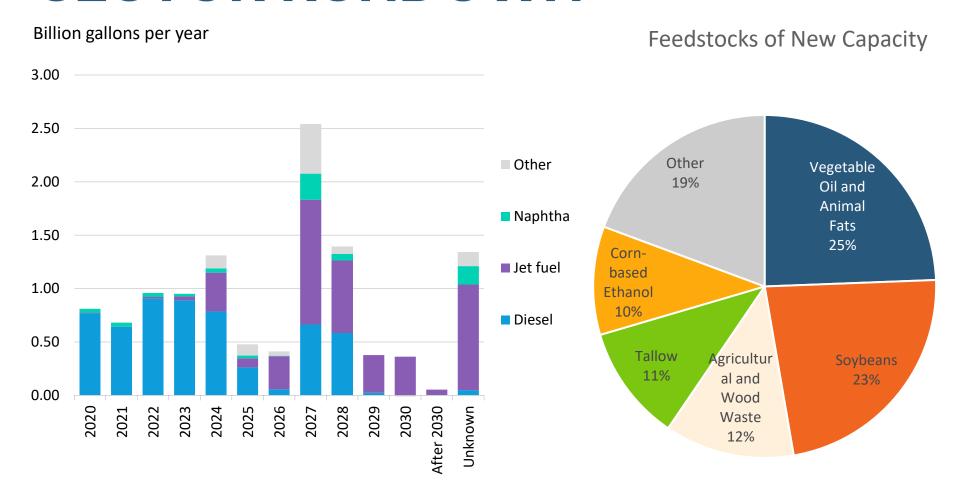
PTE

RUNDOWN

Soy-h Boy
Brazil Corn-ucopia
Cattle Crazy
Dairy Product Swoon
New "AI" in Dairy

Playing Chicken

Biofuel Buildout
Wood Chipper
Freezing in Here
Just Fine Wine



PTE

RUNDOWN

Soy-h Boy

Brazil Corn-ucopia

Cattle Crazy

Dairy Product Swoon

New "Al" in Dairy

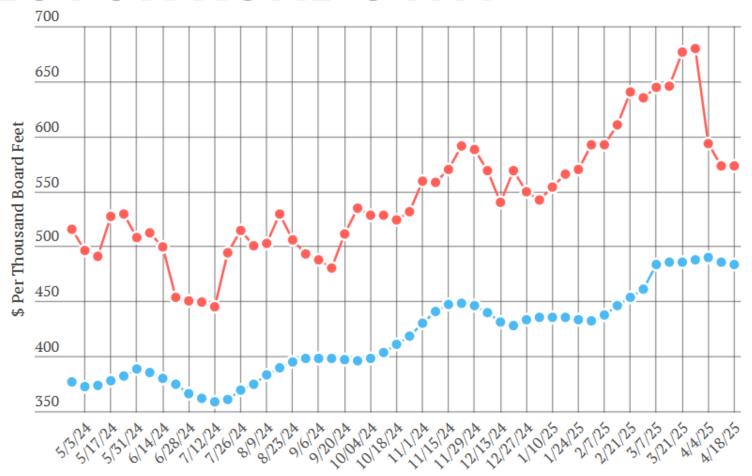
Playing Chicken

Biofuel Buildout

Wood Chipper

Freezing in Here

Data Data Everywhere



Random Lengths Framing Lumber Composite Price
 CME Futures Price

PTE

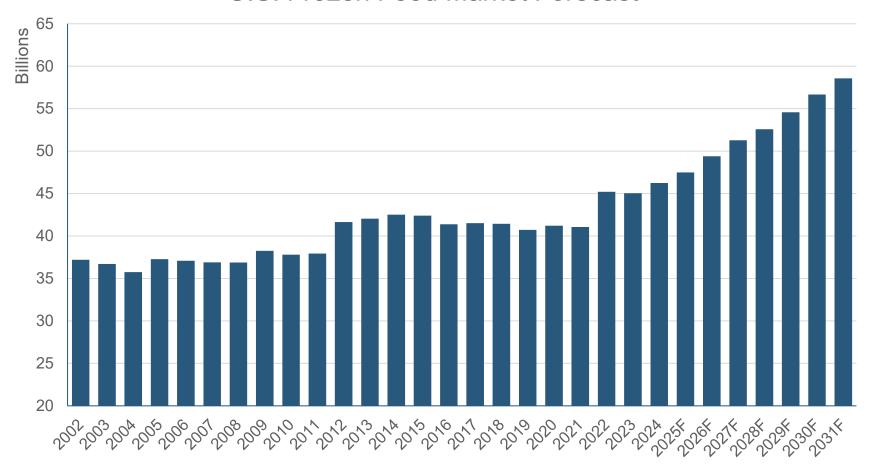
RUNDOWN

Soy-h Boy
Brazil Corn-ucopia
Cattle Crazy
Dairy Product Swoon
New "Al" in Dairy
Playing Chicken
Biofuel Buildout

Wood Chipper

Freezing in Here
Just Fine Wine

U.S. Frozen Food Market Forecast



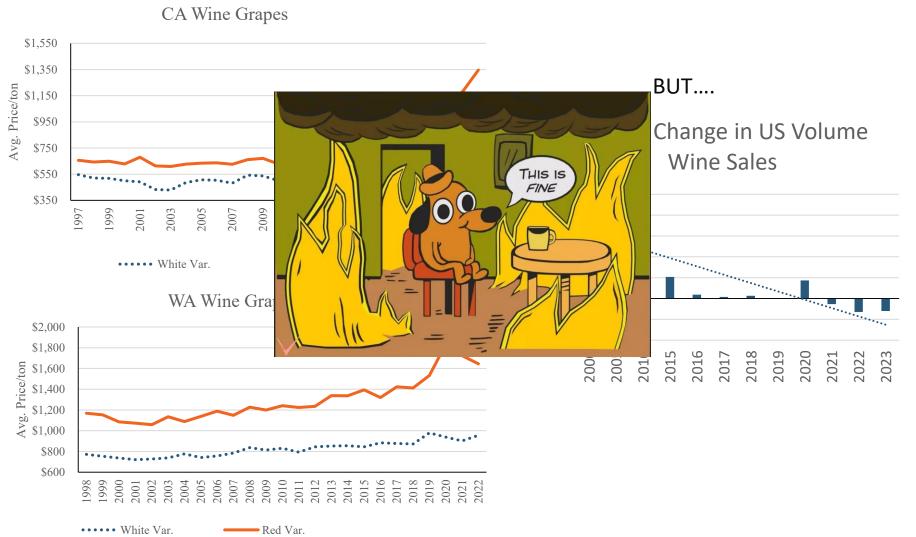
PTE

RUNDOWN

Soy-h Boy Brazil Corn-ucopia **Cattle Crazy Dairy Product Swoon** New "Al" in Dairy **Playing Chicken Biofuel Buildout Wood Chipper**

Freezing in Here

Just Fine Wine



PTE

RUNDOWN

Soy-h Boy Brazil Corn-ucopia Cattle Crazy **Dairy Product Swoon** New "Al" in Dairy **Playing Chicken Biofuel Buildout Wood Chipper** Freezing in Here

Just Fine Wine












FARMLAND & CREDIT CYCLES

"Buy land. They ain't making any more of the stuff." – Will Rogers

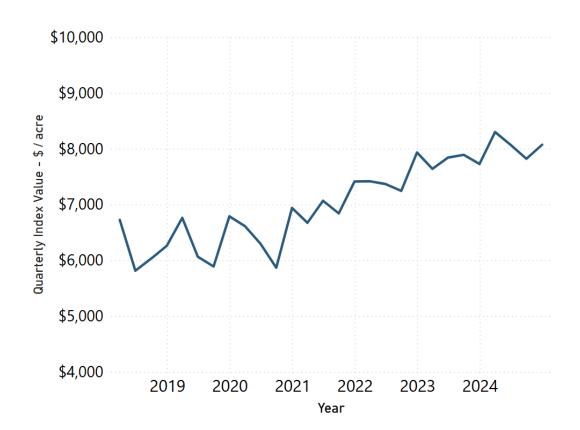
...Aren't they, Will? Aren't they?

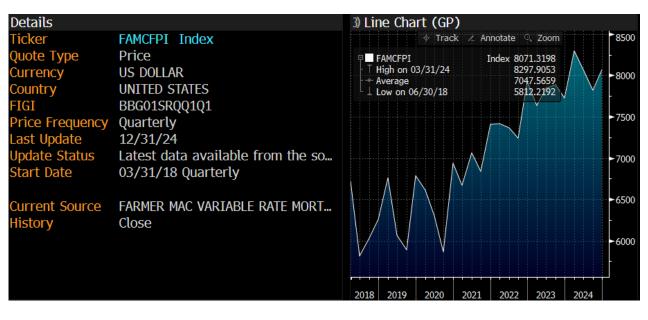


LAND VALUES TRADING SIDEWAYS



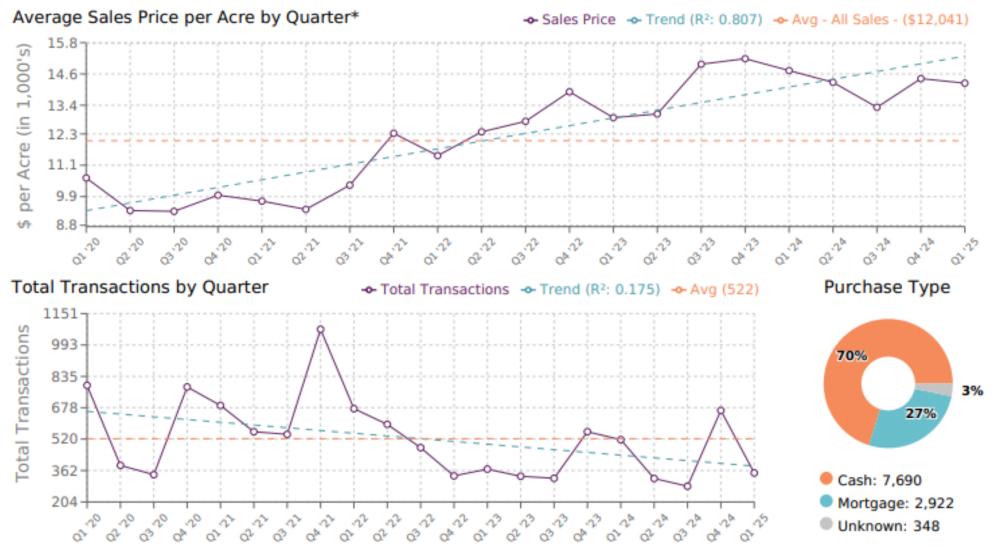






N N N

LAND VALUES TRADING SIDEWAYS

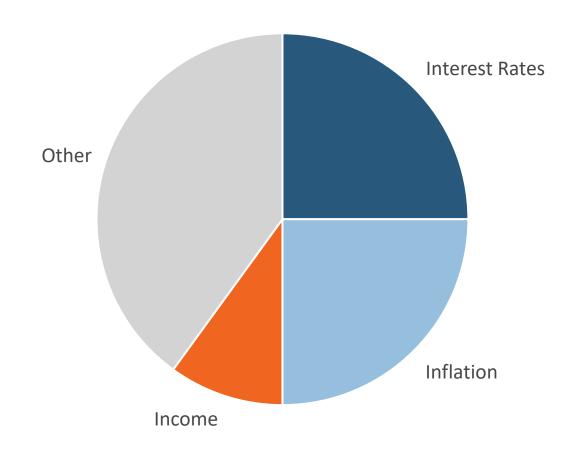


36

Source: AcreValue Market Dashboard

WHAT MATTERS MOST BALANCING SIGNALS

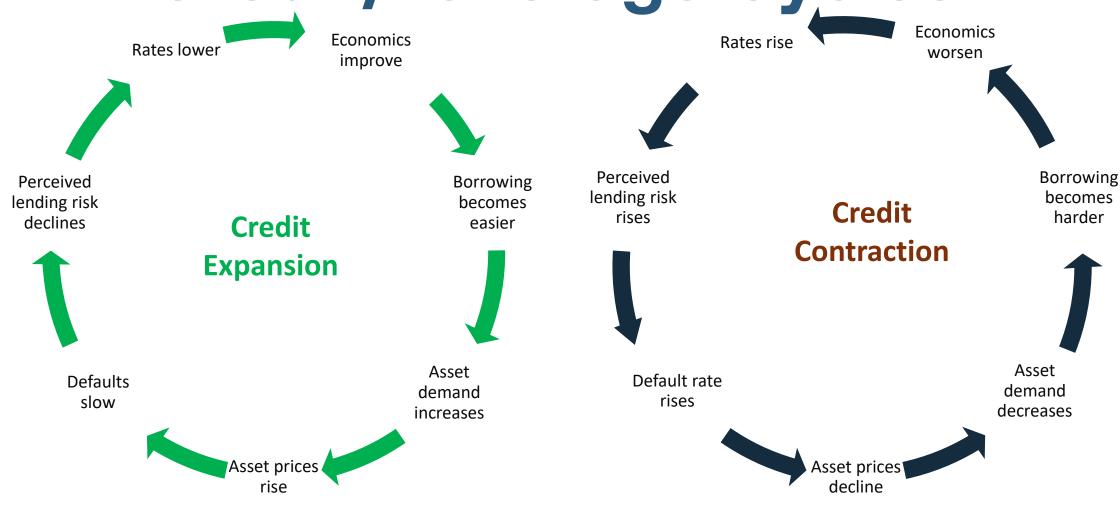
Impact on Predicted Land Returns



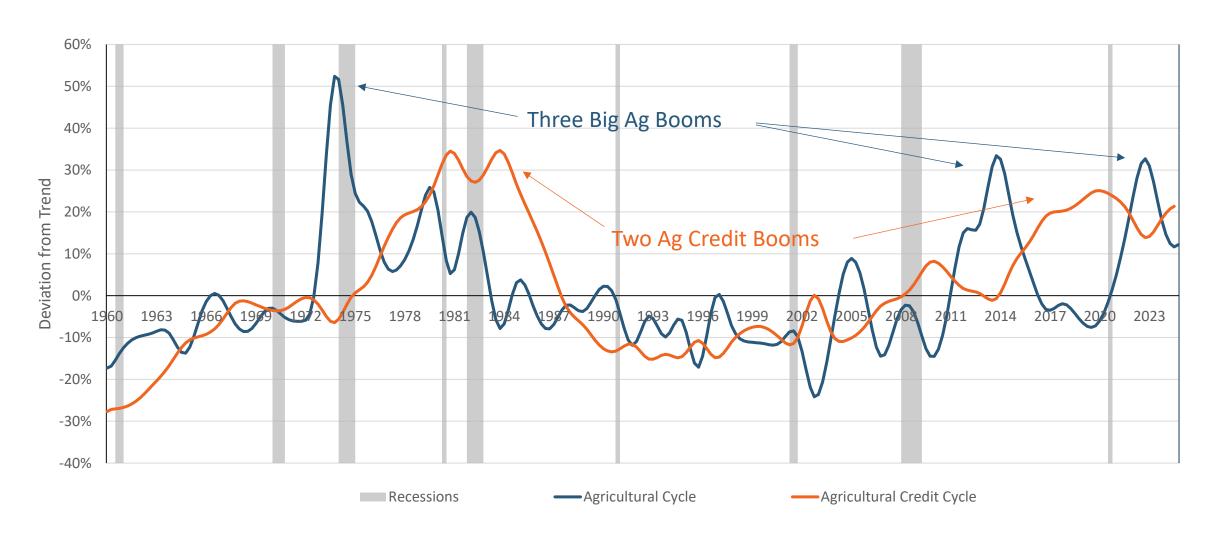
States Most Sensitive to Real Interest Rates

IA MN SD KS NE

Credit/Leverage Cycles



CYCLES MAKE THE WORLD GO 'ROUND AG BUSINESS AND CREDIT CYCLES



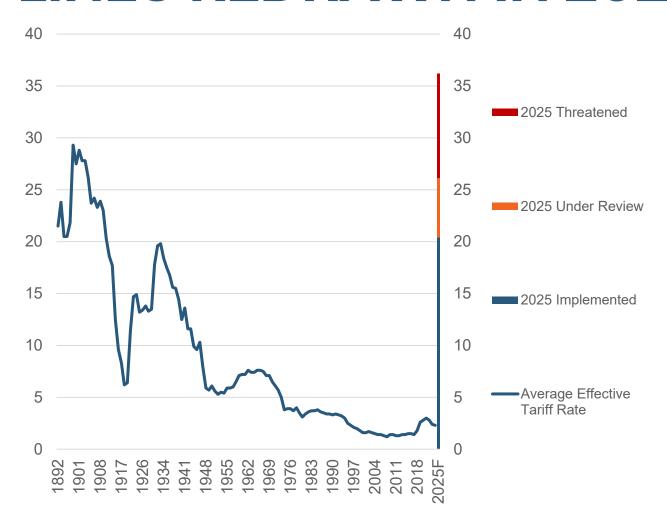
GOING INTO OT

"If you ever catch on fire, try to avoid seeing yourself in the mirror, because I bet that's what REALLY throws you into a panic."

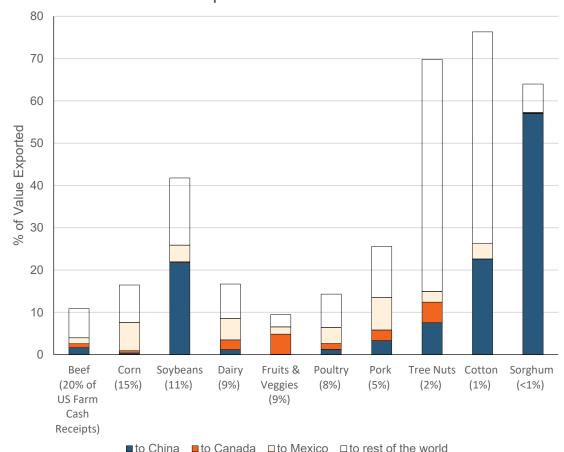
– Jack Handy



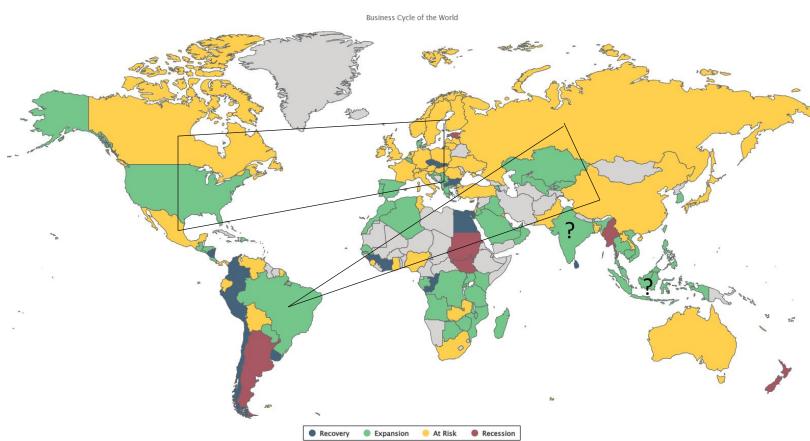
GLOBAL FOOD & AG TRADE LINES REDRAWN IN 2025



Top U.S. Agricultural Production by Share Exported and Market



GLOBAL ECONOMIC FACTORS ALLIANCES AND CONFLICTS ABOUND



Real GDP Growth Forecast

	2025	2026
U.S.	2.7	2.1
Germany	0.3	1.1
France	0.8	1.1
Italy	0.7	0.9
Japan	1.1	0.8
U.K.	1.6	1.5
Canada	2.0	2.0
Mexico	1.4	1.2
Brazil	2.2	2.1
China	4.6	4.5
Russia	1.4	1.2
India	6.5	6.5

Source: Moody's Analytics; IMF January 2025 World Outlook

CONSUMER CHANGES AFOOT IGNORE CONSUMER AT YOUR OWN PERIL

Boomers Fade (Wine & Grocery) Zoomers Rise (Convenience)

GLP-1

(Shrinkage & Price Push)

MAHA

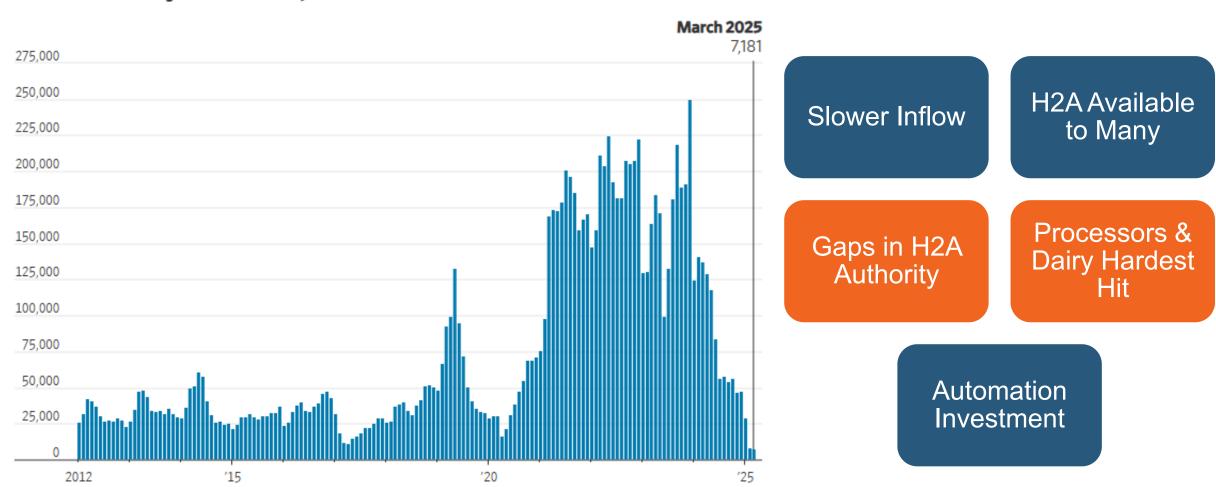
(Practice Changes)

Massive Wealth Transition

(Farmland Turnover)

LABOR ISSUES BREWING GOOD NEWS/BAD NEWS SITUATION

Southwest border migrant encounters by month



Source: Customs and Border Protection

CONCLUSIONS AND STRATEGIES

Persistently Lower
Grain Price &
Higher Labor
Prices Pinch Profits

Trade Top of Mind for Downside Risks

Financial
Statements
Hardest Hit in
2025/26

Proteins Holding
Up on Lower Feed
Costs – Could
Continue Run

Government
Cheddar Becoming
Built in

Consumer
Preferences May
Change (Like it or
Not)

Q&A

Thank you!

Jackson Takach, CFA jtakach@farmermac.com

FARMER MAC

